



















## Keep improving everyday

At GBG, we want to create a company whose equipment and services would be valued by clients, respected by distributors and loved by its employees.

Today, 50 years later, GBG has become a consolidated brand, a brand of prestige and quality in its sector, guaranteed by its exclusive Vertical Air Flow.

1-Technological innovation

2-User-focused Design

> 3-Quality Finishing

3.600 **Square meters** 



Of facilities. 3 production lines equipped with the latest

technology.

Top level products is the result of a team effort and that is why we keep improving every day.

We strive hard in order to make GBG the ideal partner for the development of projects.

Countries

prestigious Ali group Years being part of the

20





## SLUSH MACHINES





## Granismart





**Reduced Size** 



**5L** tank



**Stainless Steel** 



Maximum product savings

### **PRODUCTION**

Slush Sherbet Sorbet Drinks Frozen Cocktails



\*Multiply the versatility of your G5 with the powered engine (Optional, upon request)



	GSM 1	GSM 2	GSM 3
Bowl Capacity	1 x 5 l	2 x 5 l	3 x 5 l
<b>Dimensions</b> (X x Y x Z)	26x40x63	40x40x63	60x40x63
Weight	22 Kg	33 Kg	47 Kg
Voltage	230V-50Hz	230V-50Hz	230V-50Hz
Power	300 W	560 W	700 W
	1.258 €	2.078 €	2.942 €



Elegant and professional design in the smallest space



OPTIONAL ENGINE FOR **CREMINO** 



STANDBY MODE TO SAVE ENERGY

HIGHER PRODUCT RO-TATION FOR A **GREATER FRESHNESS** 






Slush Machines Granismart



The smallest professional slush machine, it is the ideal equipment for limited spaces or low consumption of slush, sherbet or cold drinks.



Slush Machines





## Granibeach





Easy to use



Various types of drinks



**Stainless Steel** 



Fast cleaning, total hygiene

## **PRODUCTION**


Slush Sherbet Sorbet Drinks Frozen Cocktails



	GB 1	GB 2	GB 3
Bowl Capacity	1 × 10 l	2 x 10 l	3 x 10 l
<b>Dimensions</b> (X x Y x Z)	20x52x79	40x52x79	60x52x79
Weight	28 Kg	48 Kg	60 Kg
Voltage	230V-50Hz	230V-50Hz	230V-50Hz
Power	350 W	900 W	1100 W
	1.428 €	2.345 €	3.198 €



## Elegant and professional design in the smallest space



EXCELENT QUALITY/PRECIO RATIO


> TEMPERATURE DISPLAY



Slush Machines Granibeach




## Elegant and professional design in small dimensions



Slush Machines Granibeach



The compact machine. Perfect for any type of business where simplicity, durability and professional performance is the most important thing.





## Spin





Perfect Mix



Reduced Cleaning time



**Fast Freeze** 



**Impulse Sales** 

## **PRODUCTION**

Slush Sherbet Sorbet Drinks Frozen Cocktails



	SPIN 1	SPIN 2	SPIN 3
Bowl capacity	1 x 12 l	2 x 12 l	3 x 12 l
Dimensions $(X \times Y \times Z)$	27x52x81 cm	47x52x81 cm	67x52x81 cm
Weight	29 Kg	56 Kg	70 Kg
Voltage	230V-50Hz	230V-50Hz	230V-50Hz
Power	350 W	900 W	1100 W
	1.770 €	2.835 €	3.675 €



## Premium technology for a perfect slush



STANDBY MODE
TO **SAVE ENERGY** 

Reduces
Operation Time
and helps you
focus on what
reallly matters;
the customer

TEMPERATURE DISPLAY



Push&Pull Tap

Clean in one piece. Disassembly NOT required.



Easy Bowl Sealing


Seal is easily fitted on the bowl before mounting it on the machine.



Slush Machines



## A mix of **Power** and **Design**



Slush Machines



Spin represent a **new generation** of machines ready to prepare and serve the best **Slush and frozen cocktails** 



Slush Machines Spin Twist



## Spin Twist





Twist Tap



**Perfect Mix** 



Fast Freeze



**Impulse Sales** 

## **PRODUCTION**

Slush Sherbet Sorbet Drinks Frozen Cocktails




available with refrigerant gas **R290** 

	SPIN TWIST
Bowl Capacity	2 x 12 l
Dimensions (X × Y × Z)	47x52x81
Weight	56 Kg
Voltage	230V-50Hz
Power	900 W
	3.198 €




## Create your frozen cocktail concepts in the simplest way



Slush Machines Spin Twist





Spin Twist Slush Machines





With Spin Twist you can combine 2 flavours in one movement thanks to the

Create fantastic frozen cocktails and give a touch of colour to your business.



# COLD CREAMS MACHINES





## **Granismart EVO**





Slush & Cold Creams



**Easy Dispensing** 



**Star Nozzle** 



Easy to use

## **PRODUCTION**

Slush
Sherbet
Sorbet
Drinks
Frozen Cocktails
Frapuccinos
Cold Cream
Frozen yogurt

	GSM 1 EVO	GSM 2 EVO
Bowl Capacity	1 x 5 l	2 x 5 l
<b>Dimensions</b> $(X \times Y \times Z)$	26x40x73	40x40x73
Weight	22 Kg	33 Kg
Voltage	230V-50Hz	230V-50Hz
Power	350 W	650 W
	1.940 €	3.219 €



## The versatility you need in the smallest space



In machines with two tanks it is possible to prepare slush and cold creams at the same time and increase the range of supplied products.

Cold Creams Machines Spin EVO



## Spin EVO





Slush & Cold Creams



**Easy Dispensing** 



**Star Nozzle** 



Easy to use

## **PRODUCTION**

Slush
Sherbet
Sorbet
Drinks
Frozen Cocktails
Frapuccinos
Cold Cream
Frozen yogurt

	SPIN 1 EVO
Bowl Capacity	1 x 10 l
Dimensions $(X \times Y \times Z)$	27x52x81
Weight	29 Kg
Voltage	230V-50Hz
Power	500 W
	2.271 €

Cold Creams Machines Spin EVO





Cold Creams Machines EVC



They look like normal slush machines but are equipped with a more **powerful cooling system**.








A universe of possibilities in reduced space

Cold Creams Machines



In addition to producing slush, they can cool the product down to -8°C, creating **creams** with a texture similar to **soft ice cream**.





## DRINK COLERS





## Drink Magic





**Perfect Mix** 



Various types of drinks



Professional Aspect



**Powerful Cooling** system

## **PRODUCTION**

Drinks Juices

	DM-12	DM-20
Bowl Capacity	12	20
<b>Dimensions</b> $(X \times Y \times Z)$	31x37x70	31x37x70
Weight	16.5 Kg	16.5 Kg
Voltage	230V-50Hz	230V-50Hz
Power	150 W	150 W
	901€	971 €



## The most attractive drink cooler



**Drink Coolers** 



Serve your drinks in style and comfort, the most innovative cooler in the industry, perfect for cooling any kind of drink.





Drink Coolers



Create your healthy and refreshing point in your Bar, Hotel, Convenience store or Service area.







## **EyGlass**





Most comfortable cooler



Maximum Hygiene



**Zero Waste** 



Powerful Cooling system

## **PRODUCTION**

Drinks Juices

	icyGlass
Bowl Capacity	2 bottles
Dimensions $(X \times Y \times Z)$	31x37x49
Weight	13.5 Kg
Voltage	230V-50Hz
Power	150 W
	950 €



The most practical drink cooler. No limits.





**Drink Coolers** 



### **STOP filling bowls**

The easiest cooler available. Just 3 Steps:

- 1. Get your favorite drink bottle.
- 2. Put the bottle in icyGlass.
- 3. Enjoy.











### HOT DRINKS MACHINES





### Chocolady





**Perfect Mix** 



Thermal insulation



**Anti-Clogging Tap** 



No overheating

#### **PRODUCTION**

Hot Drinks Chocolates

#### **TECHNICAL DETAILS**

	CL-5	CL-10
Bowl Capacity	51	10 I
Dimensions $(X \times Y \times Z)$	ø26x47	ø26x55
Weight	8 Kg	8.5 Kg
Voltage	230V-50Hz	230V-50Hz
Power	1000 W	1000 W
	650 €	683 €



Perfect for businesses with high demand for chocolate or wide variety of hot drinks.




### **Not Only** <u>Chocolate</u>



### Enjoy the authentic taste thanks to the **Bain Marie**

The lower boiler contains hot water and in the upper container the chocolate is placed to be heated by the water (without being submerged).







This **indirect melting method** avoids direct contact between the heat source and the food.

The chocolate is heated slowly and without burning, offering a silky smooth finish and ensuring a **premium texture**, **taste and aroma**.





# WHIPPED CREAM MACHINES





### Natcold





Refrigerated Tank



Wide Range



Special Shape SOFTER



Multiply the volume by 200%

#### **PRODUCTION**

Whipped Cream Mousse

Toppings for:

- · Pies
- · Cupcakes
- · Fruit salads
- · Waffle
- · Milkshakes
- $\cdot \ \text{Coffee}$
- · Hot Chocolate

#### **TECHNICAL DETAILS**

	NATCOLD
Bowl Capacity	21
Dimensions $(X \times Y \times Z)$	23x45x53
Weight	23 Kg
Voltage	220V-50Hz
Power	400 W
Hourly Production	50kg / 150l
	4.995 €



### Automatic whipped cream machine

STAINLESS STEEL TANK

A SIMPLE REGULATOR MAKES IT POSSIBLE THE CHANGE THE INCREASE IN VOLUME



EXTREMELY FASY TO CLEAN

A **NON-RETURN VALVE** PREVENTS THE CREAM FROM RETURNIGN TO THE TANK

21 of liquid whipped cream:



Cost between \$4 - \$12

40 whipped toppings (100ml):
Average selling price:

Average selling \$0.65



**\$22 - \$14** 




### Multiply the volume of your mix and your benefits

Only at the moment of request, by pushing the special switch, a patented pump suctions and then pushes the air and cream into a steel labyrinth (texturizer) where the mixture acquires an increase in volume.











Once the increase of volume reaches over 200% the cream is dispensed through a spigot with a ragged spout refrigerated up to the exit point.





## MACHINE UPGRADE





### **Autofill Systems**

The solution for the automatic refilling











### Easy Retrofit

Turn your standard machine into autofill machine by simply replacing the covers.



Machine Upgrade Autofill

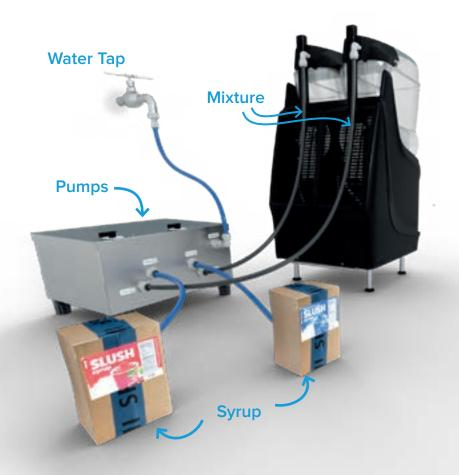


### Choose your best Autofill solution

### Autofill **Pre-Mix** System

The pumps in the lid take ready-to-use slush products directly from a container





### Autofill **Post-Mix** System

The pumps take water and syrup separately.

The Autofill system makes automatically the water-syrup mixture



### Sealing System

More protection, less maintenance





Easy to



Better Sealing




Slush & Dairy



No lubrication required

No need to disassemble any seal for cleaning












Discover how to install the new sealing system on your slush machine



Machine Upgrade Touchless Handle



### Touchless Tap

Clean contact solution





Easy to Install



Reduce transmission



Ideal for self-service



No need for constant disinfecting

### Easy Retrofit

Turn your standard machine into touchless machine by simply replacing the handles.



Machine Upgrade





### Touchless Tap Press the glass against the handle



### Sales Terms

#### Standard Voltage

230V/50Hz - 1Ph

#### **Transport**

Excluded

#### **Packaging**

Included

#### Warranty

1 Year on defective manufactured parts. Labour and displacements are not included.

#### **Prices**

The above prices are per unit.

#### **VAT**

Not included

### Surcharge

### Special Voltage

+4%

#### Watercooled

With water-cooling system the machine doesn't need space for ventilation. Can be installed in narrow spaces without overheating. 400€ net



All equipment maded by GBG are conform to the CE mark that proves that our products has been assessed and meets EU safety, health and environmental protection requirements.



All equipment maded by GBG are conform to the Quality Managament System, on ISO 9001:2015 standard.



GBG, a member of the ECO-RAEE's foundation, collaborates in the correct environmental management of waste electrical and electronic equipment.



When required by the market, GBG equipmente have been declared compliant to US and Canada Electrical and Food Safety Standards by E.T.L.





When required by the market, GBG equipmente have been declared compliant to US and Canada Electrical and Food Safety Standards by U.L.

an Ali Group Company







Tramuntana 10 / 46716 Rafelcofer (Valencia - España) +34 962 801 112 / info@gbghoreca.com / www.gbg-slush.com